

COOPERATIVE EXTENSION

UNIVERSITY of CALIFORNIA - COUNTY of SAN DIEGO

4-H YOUTH & FAMILY - AGRICULTURE - HORTICULTURE - NATURAL RESOURCES - NUTRITION & CONSUMER SCIENCE

5555 OVERLAND AVENUE, SUITE 4101, SAN DIEGO, CA 92123 PHONE: 858-694-2845 FAX: 858-694-2849 E-MAIL: cesandiego@ucdavis.edu WEBSITE: www. cesandiego.ucdavis.edu



VEGETABLE GARDEN PLANTING GUIDE FOR SAN DIEGO COUNTY

Vincent Lazaneo, Farm Advisor UC Cooperative Extension

This planting guide refers to the coastal and inland regions of San Diego County. Planting periods for some common cool and warm season vegetables are given for a year having average weather conditions. The beginning and end of a planting period can vary by several weeks from year to year. Gardeners need to exercise more judgment when planting early or late in the season. Suitable planting dates are dictated to a large extent by the amount of time a vegetable takes to grow from seed to a harvestable size and by the vegetable's climatic requirements. Seed packets and catalogs give the number of days required from seed to harvest under optimum growing conditions. The cold tolerance of some vegetables is listed below as a guide for early planting.

<u>Hardy Vegetables</u>: These vegetables are not injured by light frosts and the seed will germinate at a rather low temperature. This group includes: onion sets, cabbage plants, (which have been well hardened), kale, kohlrabi, brussel sprouts, spinach, turnip, radish, asparagus, and rhubarb.

<u>Half-Hardy Vegetables</u>: The seeds of this group will germinate at rather low temperatures, but the young plants are injured by frost. This group includes: lettuce, beet, carrot, chard, parsley, parsnip, heading broccoli, early potatoes, onion seeds, garden peas, celery plants, and cauliflower plants.

<u>Tender Vegetables</u>: These vegetables are injured by the lightest frost and do not thrive at a low temperature even though frost does not occur. These should not be planted until all danger of frost is past. This group includes: snap bean, tomato, sweet corn, and sweet potato.

<u>Very Tender Vegetable</u>: These vegetables do not thrive until the soil has become warm. The seed will rot in the ground unless the soil is warm. This group includes: eggplant, pepper, cucumber, watermelon, muskmelon, lima bean, squash, and pumpkin.

To prepare the garden for planting, rototill or spade the soil to a depth of 8 to 12 inches, then break up clods and rake the surface smooth. Organic compost and manures can best be incorporated into the soil at this time. A fertilizer containing nitrogen, phosphorous and potassium should be mixed into the soil prior to planting. If animal manures are used they should be spread evenly over the soil to a depth of one-quarter to one-half inch deep and thoroughly mixed into the top six inches of soil. Manures are best applied four to six weeks prior to planting to prevent injury. Commercial fertilizers can be used alone or in combination with manures and compost to provide adequate soil fertility. Mix commercial fertilizer into the top six inches of soil just before planting at the rate recommended on the product label. Additional applications of a fertilizer containing nitrogen are usually made periodically during the growing season to sustain vigorous plant growth.

The University of California prohibits discrimination against or harassment of any person on the basis of race, color, national origin, religion, sex, physical or mental disability, medical condition (cancer related or genetic characteristics), ancestry, marital status, age, sexual orientation, citizenship or status as a covered veteran (special disabled veteran, Vietnam-era veteran or any other veteran who served on active duty during a war or in campaign or expedition for which a campaign badge has been authorized.).

University Policy is intended to consistent with the provisions of applicable State and Federal laws. Inquiries regarding the University's policies may be directed to the Affirmative Action/Staff Personnel Services Director, University of California, Agriculture and Natural Resources, 300 Lakeside Drive, 6th Floor, Oakland, CA 94612-3550. Phone (510) 987-0096.

Most vegetables fall into two groups:

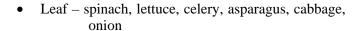
COOL SEASON CROPS

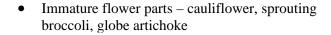
Food value is generally higher per pound and per acre than in warm season crops.



We eat a vegetative part of the plant:

- Root carrot, parsnip, beet, radish, turnip
- Stem Kohlrabi, white potato





Planting and harvesting time should be in the cool season.

Root depth is shallow to medium.

Storage temperature should be 32° F, except white potatoes (40° to 50° F)

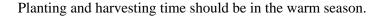
WARM SEASON CROPS

Food value is generally lower per pound and per acre than in cool season crops.



We eat the fruit of the plant:

- Mature fruit tomato, watermelon, cantaloupe, winter squash
- Immature fruit summer squash, cucumber, snap and lima beans, sweet corn



Root depth is medium to deep.

Storage generally not advisable for very long periods.

(Note: Two exceptions to the above classifications are peas (a fruit, yet a cool season crop) and sweet potatoes (a root and warm season crop).



RECOMMENDED PLANTING DATES



Coastal Region (1&2) Warm Season

Inland Region (3&4) Warm Season

Beans, Snap & Pole Beans, Lima	Mid Mar - Aug Mid Apr - Jul	Beans, Snap & Pole Beans, Lima	Apr – Mid Aug Mid Apr - Jul
Cantaloupe	Apr – Jun	Cantaloupe	Apr – Jun
Corn, Sweet	Mid Mar – Jul	Corn, Sweet	Apr – Jul
Cucumbers	Mid Mar – Jul	Cucumbers	Apr – Jul
Eggplant (plants)	Apr – Jun	Eggplant (plants)	Apr – Jun
Melons (Casaba, etc)	Apr – Jun	Melons (Casaba, etc)	Apr – Jun
Okra	Apr - Jun	Okra	Apr – Jun
Pepper (plants)	Apr - Jul	Pepper (plants)	Apr - Jun
Squash, summer	Mid Mar - Aug	Squash, summer	Apr – Jul
Squash, winter	Apr – Jun	Squash, winter	Apr – Jun
Sweet Potato (plants)	Apr – Jun	Sweet Potato (plants)	May – Jun
Tomato (plants)	Mar – Jul	Tomato (plants)	Apr – Jun
Watermelons	Apr - Jun	Watermelons	Apr-Jun

Cool Season

Cool Season

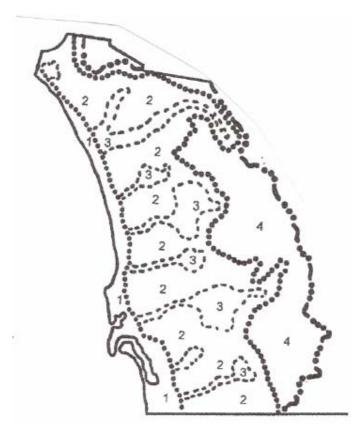
Cool Season		Cool Scason	
Beets	Sept - May	Beets	Sept – Mid Apr
Broccoli (plants)	Sept - Feb	Broccoli (plants)	Sept – Feb
Broccoli (seeds)	Aug - Dec	Broccoli (seeds)	Aug – Oct
Cabbage (plants)	Sept - Feb	Cabbage (plants)	Sept – Feb
Cabbage (seeds)	Aug - Dec	Cabbage (seeds)	Aug – Oct
Carrots	Sept - Apr	Carrots	Sept - Mar
Cauliflower (plants)	Sept - Feb	Cauliflower (plants)	Sept – Feb
Cauliflower (seeds)	Aug - Dec	Cauliflower (seeds)	Aug – Oct
Chard	Sept - Jun	Chard	Sept – Apr
Endive	Sept - May	Endive	Sept – Apr
Kale	Sept - Apr	Kale	Sept – Apr
Kohlrabi	Sept - Mar	Kohlrabi	Sept – Mar
Head Lettuce	Sept - Mar	Head Lettuce	Sept – Feb
Leaf Lettuce	Sept - Apr	Leaf Lettuce	Sept – Mar
Onion (bulb)		Onion (bulb)	
Short Day	Oct - Dec	Short Day	Mid Oct – Dec
Medium Day	Jan - Feb	Medium Day	Jan – Feb
Onion (green)	Sept – May	Onions (green)	Sept - Apr
Peas (bush)	Sept - Mar	Peas (bush)	Jan - Mar
Potatoes (Irish)	Feb – Mar	Potatoes (Irish)	Mid Feb - Apr
	Mid Aug – Sept		Mid Aug – Sept
Radish	Sept - May	Radish	Sept – Mar
Spinach	Sept - Apr	Spinach	Sept – Mar
Turnips	Sept - May	Turnips	Mid Sept – Apr







SAN DIEGO COUNTY COASTAL AND INLAND BIOCLIMATE REGION



Coastal Region Subdivisions

- 1 Maritime Zone/Inland Zones
- 2 Hill & Mesa District
- 3 Valley & Canyon District
- 4 High Elevation Zone

Approximate Area = Sea Level to 2000' Elevation Contour

Bioclimates are complexities of weather that differ form each other in some characteristic of importance to plants and animals.

Subdivisions of California's bioclimates are named for the geographic areas with which they are most closely associated. These names are used to designate the agricultural areas of the state.